

VLB



Engineering GREAT Solutions

**Steam Conditioning Valve** 



# VLB Steam Conditioning Valve

The VLB is an angle-style steam conditioning valve, used for turbine bypass or process control. It is designed to reduce the pressure and temperature of the steam to match the downstream requirements. The valve features a series of pressure reducing stages, designed specifically for each application to minimise noise. Regulation of the pressure is performed with a modulating plug, revealing a series of perforations in the valve bonnet cage as the valve opens. Temperature regulation is controlled by an external spray water control valve. Spray water injection takes place in the valve outlet, using a series of mechanical atomising nozzles.

# **Key features**

- > Thermally compensated forged body with uniform thickness
- > Fully customisable inlet and outlet connections
- > Pressure reduction stage and spray nozzle arrangement optimised for plant operating conditions
- > Balanced tight design resulting in reduced required opening forces

- > Available with SIL 3 certification
- > Pressure seal bonnet
- > Spring-loaded water injection nozzles
- > Compatible with hydraulic, pneumatic and electric actuators
- > Quick exchangeable seat as option
- > Extended outlet design as option

# > Low noise & vibration

- > Leakage class V / MSS SP 61 shut-off class as standard
- > Complies with the following standards: ASME, PED, IBR, CRN, FaMA, MoM, Gost, ISO 9001/14001/18001



Customised inlet/ outlet connections

# Benefits

- > Accurate steam temperature control and rangeability
- > High performance and stable control despite plant load transients
- > Quick exchange seat results in reduced maintenance costs and down time
- > Extended outlet design increases velocity near spray water nozzles and improves evaporation in installations where otherwise the outlet velocity would be too low

# **Product specification**

#### Valve sizes

56 - 500 mm seat diameter Other sizes available on request

## Pressure class

Up to ANSI 4500 (higher rating on request) Above DN400

#### Design temperature

610 °C as standard (650 °C on request)

#### Leakage class

ANSI Class V / MSS SP 61 as standard

#### Regulatory requirements

ASME, PED, IBR, CRN, FaMA, MoM, Gost, ISO 9001/14001/18001, SIL

#### SIL classification

SIL 3 achievable for both quick open and quick close depending on system configuration

# Materials

Forged material adapted to connecting pipe material

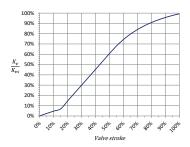
#### **Actuation**

Electrical, hydraulic and pneumatic



# **Design features**

#### Modified linear valve characteristic



Allows for greater rangeability and flow control at lower flow rates. The graph shows how at the first ~15% of the stroke, the change in flow coefficient increases by only 5%.

#### Balanced tight design (BTC)



Provides a leakage tightness according to ANSI FCI 70-2 / EN 1349 Class V. The pilot plug lowers the pressure drop across the plug, which reduces the required actuating forces and allows smaller actuators to be used.

#### Quick exchange seat (BTCQL)



Suitable for installations where erosion caused by wet steam, or where high velocities can have an adverse effect on seat leakage tightness. The distribution of pressure drops in this configuration reduces the steam velocity across the sealing surfaces.

#### Spring loaded spray nozzles



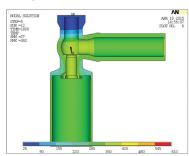
Injects spray water into the outlet, perpendicular to the steam flow. The high relative velocity of water to steam creates an efficient secondary atomisation.

#### Pressure seal bonnet



Results in a tight seal at the valve neck while allowing for easy valve disassembly.

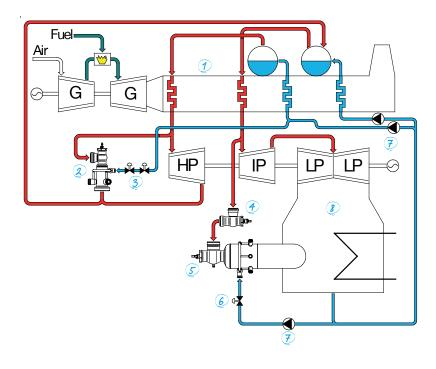
#### Fully machined circular section



Reduces thermal stress, improves thermal cycling and increases the lifetime of the valve.

# **Application example**

- 1. HRSG
- 2. VLB-HP bypass valve
- 3. HP bypass temperature control valve with stop valve
- 4. LP bypass steam stop valve
- 5. VLB-LP bypass to condenser
- 6. LP bypass temperature control valve
- 7. Condensate pumps
- 8. Condenser
- G. Gas turbine
- HP. High pressure steam turbine
- IP. Intermediate pressure steam turbine
- LP. Low pressure steam turbine



#### **Americas**

imiccisales.americas@imi-critical.com

#### **IMI CCI Brazil**

Sao Paulo Brasil

Tel: +55 11 2691 3361

#### **IMI CCI Houston**

Texas USA

Tel: +1 832 467 7200

#### **IMI CCI RSM**

California

Tel: +1 949 858 1877

#### Asia-Pacific

imiccisales.apac@imi-critical.com

#### **IMI CCI Australia**

Melbourne Australia

Tel: +61 3 9213 0800

#### **IMI CCI Japan**

Kobe Japan

Tel: +81 78 322 1220

#### **IMI CCI Korea**

Paju-si Korea

Tel: +82 31 980 9800

#### **IMI CCI Malaysia**

Kuala Lumpur Malaysia

Tel: +60 3 6412 3500

### **IMI CCI Singapore**

Singapore

Tel: +65 6653 7000

imicci.sales@imi-critical.com

#### **IMI Critical Engineering**

Lakeside, Solihull Parkway Birmingham Business Park Birmingham B37 7XZ United Kingdom

Tel: +44 (0)121 717 3700 Fax: +44 (0)121 717 3701

www.imi-critical.com

#### China

imiccisales.china@imi-critical.com

#### **IMI CCI China**

Shanghai PR China

Tel: +86 21 3973 8000

### **Europe**

imiccisales.europe@imi-critical.com

#### **IMI CCI Austria**

Wien Austria

Tel: +43 1 869 27 40

#### **IMI CCI Brno**

Brno

Czech Republic

Tel: +420 511 188 288

#### **IMI CCI Italy**

Milano Italy

Tel: +39 02 4345 8611

#### **IMI CCI Sweden**

Säffle Sweder

Tel: +46 533 689 600

#### **IMI CCI Switzerland**

Balterswil Switzerland

Tel: +41 52 264 9500

#### **IMI CCI United Kingdom**

Manchester

UK

Tel: +44 (0)161 655 1680

#### India

imiccisales.india@imi-critical.com

#### **IMI CCI Bangalore**

Bangalore India

Tel: +91 80 4030 3500

#### **IMI CCI SriCity**

Andhra Pradesh

India

Tel: +91 85 7639 8000

#### Middle East and Africa

imiccisales.mea@imi-critical.com

#### **IMI Critical MEA**

Dubai

United Arab Emirates

Tel: +971 4 807 3111

#### **IMI CCI South Africa**

Witbank South Africa

Tel: +27 13 697 3305

#### **Other**

imicci.sales@imi-critical.com

